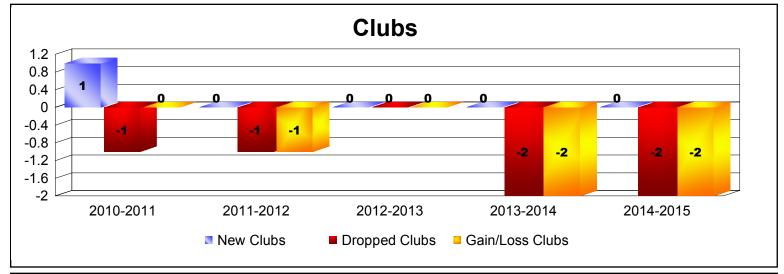
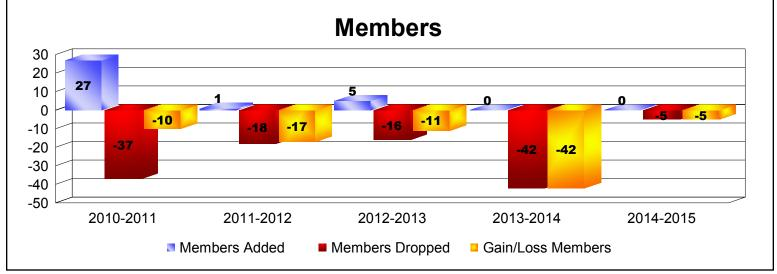
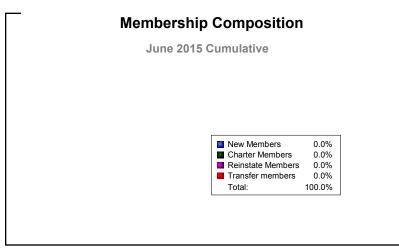

**Disbanded Districts**As of June 2015 Cumulative

Year	New Clubs	Dropped Clubs	Gain/ Loss Clubs	New Members	Charter Members	Reinstate Members	Transfer Members	Total Member Added	Total Members Dropped	Gain/ Loss Members
2010-2011	1	-1	0	3	24	0	0	27	-37	-10
2011-2012	0	-1	-1	1	0	0	0	1	-18	-17
2012-2013	0	0	0	4	0	1	0	5	-16	-11
2013-2014	0	-2	-2	0	0	0	0	0	-42	-42
2014-2015	0	-2	-2	0	0	0	0	0	-5	-5
Average	0	-1	-1	2	5	0	0	7	-24	-17









MBR0065 Page 1 of 1 7/23/2015 9:12:50AM